# Cycling Course INFO

ARIDE

EMERGENCY CONTACT

回砂间

Please contact us if you need rescue due to accident injury, flat tire, etc. during cycling.

#### NANBUYA KAISENKAKU TEL.017-752-4411

31, Asamushi Hotarudani, Aomori, Aomori, Japan 039-3501

# Short Course

Relaxing sightseeing course around Asamushi Onsen

Distance 8.1 km Acquired Altitude\* 49 m

The Time Required 1-2hour





Good course to start a roadbike, allowing relaxing cycling of calm and spiritful hot spring area of Asamushi. In the middle of the course, there is the popular spot "Asamushi Aquarium", and "Onsen soft boiled egg place"" where you can go around ""Lake Hotaru" while waiting for egg boiled. At dusk, a beautiful sunset over Aomori bay is exquisite.

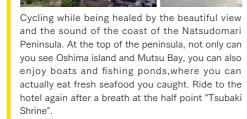
#### Middle Course

Shining ocean with the emerald blue Natsudomari Coastline course



Distance 41.2km Acquired Altitude\* 461m Maximum Elevation Difference 68m





## Long course

Sea! Mountain! Hills! Cyclist satisfying course



**NANBUYA** 

Fitness Level ★★★★ Distance 95.3km Acquired Altitude\* 849m Maximum Elevation Difference 212m

The Time Required 6-8hour





Early along the coastal route, you will see the blue nets, the pride of Hiranai town, which boasts the largest number of farmed scallops produced in Japan. While riding through the "Natsudomari scallop Line" which connects all around the coastal part of the Peninsula, towards the half-point "Fudo waterfall", the course turns to a gentle climb and passes through the sacred mountain forest. After that, it's back to the hotel for a relaxing and healing view of the peaceful idyllic Satoyama landscape.

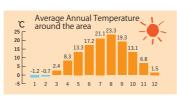


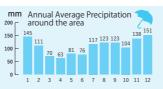




## Enjoy the spectacular view of Mutsu Bay at Asamushi Onsen-village and Natsudomari Peninsula

Located in the center of Aomori Prefecture, Asamushi Onsen-village is an old-fashioned hot spring town that is blessed with seamount. "Nanbuya Kaisenn-kaku" is a great location that overlooks Mutsu Bay and won "Professional-Selected Japanese Hotel / Ryokan 100 Choice", "It's a popular hot spring ryokan 250 selection" 5 star accommodation "selected by the travel industry. There is a onsen with a great view that you can see the sun setting in Mutsu Bay on the top floor. The powerful Tsugaru shamisen show takes place every evening







31, Asamushi Hotarudani, Aomori, Aomori, Japan

URL http://www.kaisenkaku.com/ Check in / out 15:00/10:00

Number of rooms 89rooms Large public bath with view (also, outdoor hot spring

Reservation call number 017-752-4411

Easy Rent-A-Cycle Lodging Plan

Special plan with 1 night stay, 2 meals, hot springs access, and a bicycle rental!

# A pleasant service for cyclists

For customers

who want to

rent a bicycle

\* Please come by with shoes and clothes that you can cycle.



2 meals + hot spring ¥ Z

\* The accommodation fee may be changed depending on the season. \*If you can not use the rental cycle due to bad weather etc, we will respond with alternative service or cash back. Please contact the hotel for details

## For customers who bring their

# Cycling Journey Plan

Great plan to enjoy cycling around the hotel

# A pleasant service for cyclists

With pedal rest

Bringing in Bicycle room OK (with cycle stand and mat)

Bicycle cleaning, maintenance space available

Free 1 bottle of mineral water

Helmets • Towels available for rent

Baggage custody is OK before / after check-in

Onsen after check out OK

receipt / shipment of luggage including bicycle available



2 meals + hot spring ¥18,850

 $oldsymbol{st}$  Rates may change depending on the season. Please contact the hotel for details.

# Bicycle rental only

# Rent-A-Cycle To Go Plan

You can rent a bike whenever you want to! (Advance reservation is welcome too)

# A pleasant service for cyclists

**Emergency Cycle Rescue** In case of accident, injury, or flat tires etc. while cycling. please call the hotel. The rescue car will arrive soon.

1 bottle of mineral water included

Helmets and towels available for free

SPECIALIZED Road Bikes 1 day rental either

Allez (Array) or Dolce (Dolce) please confirm availability in advance. \*Reception time9:00~18:00



\* Please wear clothes and shoes comfortable for riding a bicycle.

★For those who bring cycling shoes and binding pedals (pedals that connect to the shoes), the rental bicycles can be refitted with your binding pe

## The Bicycles (road bike) for Rent at the Hotel

# **SPECIALIZED**

American brand bicycles. Every bicycle can be customized to suit the needs of any and all cyclyists; from beginner to advanced, from town riders to racers. A wide range of popular and top-class bicycles made by Allez and Dolce are designed so that anyone can enjoy cycling.

#### cles available at each hotel, 2 of each



bicycle to the hotel (there are no alternative drop off points). The maximum amount of



Size: M

Size: S

(standard height 165 cm - 175 cm) (standard height 155 cm - 165 cm) 'Make sure you always wear a helmet during cycling. Please make sure to bring back the

> \* If you wish to book a cycling guide, please contact the hotel 10 days ahead of time. X For the details of guiding fee, please contact the hotel.

accidents such as bicycle trouble, flat tire, injury etc..

on plenty of information about the course.

gourmet and superb scenic spots

Option

safe and fun!

Our guides help you make sure that you're riding safely and

They help you choose the best cycling course for you based

They can provide Emergency support(first aid) in case of

The also introduce the charm of the area such as local

Cycling Guide

Experienced cycling guides in

Aomori, will make your cycling

# **Attraction of Road Bikes**

Road bikes are easily identified by their thin tires and downward curved handles. When riding a road bike you might be surprised by its comfort and how it moves through the wind. Many people ride road bikes for commuting and bicycle racing. The best part of riding a road bike is how you feel when you ride through the wind.



Basic rules

of Cycling



In order to enjoy your cycling safely, always follow traffic rules during cycling.

# Safety rules · Manners



In Japan, bicycle-riders must be

According to Japanese Road Traffic Law, bicycles are considered as light vehicles and therefore. whenever there is a distinction between the sidewalk and the road, you must ride on a road. Also, you must always ride on left side of road (the same direction as traffic), otherwise you will be riding into traffic and run the risk of being ticketed by police for "riding in the opposite

#### Bicycle-and-pedestrian path



Basically the bicycle riders must be on a road, however, with the "bicycle-and-pedestrian sign", you can bike on a sidewalk. Pedestrians take priority over bicycle riders on a sidewalk at all

times so it is recommended to go slow on a sidewalk. Please keep pedestrian safety in mind when riding on the sidewalk.



When leaving the bicycle, do not park in places that would interfere

♠ Do not bike side by side

It is prohibited to ride side by side

with other bicycles except when

signs designate, "side by side

allowed". It can get very dangerous

as you get close to vehicles on a

road. So, let's ride in single file.

⚠ Do not bother traffic



#### **⚠ Doing other thing while** driving is prohibited

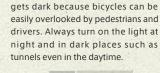
Driving while talking with a cell phone or listening to loud music with headphones etc. while cycling is forbidden because you might get involved with accidents due to lack of attention



#### **△Indication of intention to** the driver

cycling on the road.

During cycling, have good communication with drivers of vehicles using hand signs and/or an eye contact. Always clearly indicate your intention to drivers while



Turn on the bicycle's light when it



#### precaution

In order to prevent accidents in various traffic environments, make sure you always ride while paying attention to your surroundings.









Pedestrians only

Bicycles only

Cycling information web site of Aomori Prefecture N AONORI CYCLING Search aomori-cycling.com



